





9to5seating.com Follow us @9to5seating

f 🖸 🈏 in



3211 Jack Northrop Avenue Hawthorne, CA 90250 P. 888.925.SEAT F. 866.925.SEAT E. sales@9to5seating.com © 2023 9to5 Seating

Part of the Flokk Group



9005 s e a t i n g





PERPETUALLY FORWARD-THINKING

Sit down and get comfortable. While sitting comes naturally, there's much more to the "get comfortable" part of this saying. It might take a simple height adjustment or a slide of the seat pan, but if the price of the chair does not align with your budget, it'll never be the right fit for you. Our team of industrial designers, engineers, and manufacturing automation specialists is constantly improving the product and discovering efficiencies in processes, resulting in greater value and shorter lead times.

From task to lounge, we are designing and delivering chairs that are as gorgeous as they are functional, yet most find the quality most attractive. When comparing seating, fit and finish is often a pretty good indicator of price, but with us that's not the case. Our award-winning chairs are often perceived to be much more expensive than they are. Innovation, along with unmatched manufacturing prowess, is why other brands only talk about quality while we're able to back it up with one of the best warranties in the industry. Not only will you be comfortable choosing 9to5 Seating, you'll be able to relax, knowing you will be sitting pretty for years to come.





HP

what's new

LILLY SIDE WOOD

JAX SIDE WOOD



Model 9124

Model 9224

lounge

| Jax |
|---------------|
| Jax Side 10 |
| Lilly |
| Lilly Side 14 |
| Sophie 16 |
| Sophie Tables |

task

| Agent 20 |
|---------------------|
| Core |
| HÅG Capisco24 |
| HÅG Capisco Puls 26 |
| Logic |
| Logic Plus |
| Luna 32 |
| Neo |
| Neo Lite |
| Strata |
| Strata Lite 40 |
| Theory 42 |
| Tori 44 |
| Vault |

executive & conference

| Acclaim 48 | |
|---------------|--|
| Bristol 50 | |
| Cortina | |
| Cosmo 54 | |
| Cosmo Mesh 56 | |
| Cydia 58 | |
| Cydia Mesh 60 | |
| Diddy 62 | |
| Ellie | |
| Mila 66 | |
| Omnia 68 | |
| Sol70 | |

guest, stacking & nesting

| Bella72 |
|--------------|
| Bella Mesh74 |
| Cavo76 |
| Clary |
| Dash |
| Kelley |
| Kip |
| Link |
| Luna Side |
| Shuttle |
| Shuttle Mesh |
| Vox |
| Zoom |

quick ship ONCE. 98

textiles

| 9to5 Seatin | g Signature | 100 |
|-------------|-------------------|-----|
| | g Leather | |
| | g Vivid | |
| | g Mesh | |
| | g Plastic | |
| | g Wood | |
| | g Product Fabrics | |
| | • | |





RESHAPING COMFORT

Modern, angular design

Mid-back or high-back —

Multiple base styles including 4-leg, wire, wood and swivel

9206-LG-SF-G18

FEATURES

- Warranted to 300 lbs.
- Four-leg and wire in black or silver
- Swivel in polished or black with optional auto-return feature
- Wood leg in maple or walnut finish









.



9236

9201



9211









RESHAPING COMFORT



FEATURES

- Warranted to 300 lbs.
- Four-leg and wire in black or silver
- Swivel in polished or silver with optional auto-return feature
- Five-star in polished or black
- Rocker and wood base in Maple or Walnut finish

9204

9214





9224

9234



9254











CLASSIC, SOPHISTICATED AND SUPREMELY COMFORTABLE

Full-scale lounge seating

Two-tone contrasting upholstery optional

Four-leg, W-leg, wood leg or swivel base

9131-LG-BA20P

FEATURES

- Warranted to 300 lbs.
- Four-leg and wire in black or silver
- Swivel in polished or black with optional auto-return feature
- Wood leg in maple or walnut finish





9111





9121





CLASSIC, SOPHISTICATED AND SUPREMELY COMFORTABLE



FEATURES

- Warranted to 300 lbs.
- Four-leg, 24" counter stool and 30" bar stool in black or silver
- Swivel in polished or black

lilly

side



COMPLETE LOUNGE SEATING COLLECTION



FEATURES

- Warranted to 350 lbs. for single seat, 525 lbs. for double seat, 750 lbs. for triple seat and 500 lbs. for bariatric
- Field replaceable parts
- 2 frame colors









sophie



8119

8104





GSA SIN# 33721 19



ANCILLARY TABLE SELECTIONS

Five laminate top and edge colors



8170-TB-SF-BKL

FEATURES

- Standalone and linking table models
- Field replaceable parts

8170









COMFORT, DURABILITY AND VALUE



FEATURES

- Warranted to 300 lbs.
- 6 controls
- 7 arm options







1426/1428









CONTEMPORARY LINES FOR YOUR WORKSPACE





FEATURES

- Warranted to 300 lbs.
- 2 control options
- 3 arm options









HUMAN-CENTERED DESIGN



FEATURES

- Warranted to 300 lbs.
- Works with sitting or standing desks
- Round seat option available
- Optional coordinating foot ring
- Optional headrest available
- Black, silver or white frame colors with coordinating cylinders



8106



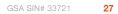
8106

8105











HUMAN-CENTERED DESIGN

-

Seat and back available in 3 colors

Customizable and removeable seat cushion upholstery Seat slider standard Upright and back recline tilt lock Three cylinder heights

8020-P42-BF-CY37B-BA21B

FEATURES

- Warranted to 300 lbs.
- Works with sitting or standing desks
- Optional coordinating foot ring
- Black, silver or white frame colors with coordinating cylinders





8010



8001





8002





ERGONOMICS & TRADITIONAL TASK STYLING

Fully upholstered low-back, mid-back or high-back

Ratchet back height adjustment for lumbar support on P1, M1, R1 and Y2

Seat slider optional

Heavy Duty Multi-Shift 24/7 optional (350 lb. rating)

1760-Y2-A4-BA1-C1

FEATURES

- Warranted to 300 lbs.
- 6 arm options
- 6 control options
- Ballistic nylon available







1780











PLUS SIZE ERGONOMICS & TRADITIONAL TASK STYLING



Ratchet back height adjustment for lumbar support

> Breakaway arms optional

Heavy duty multi-function control with seat slider standard

1790-M2-A90-BA1HD-C4

FEATURES

- Warranted to 500 lbs,10-years single-shift
- Ballistic nylon available on outer back,lower backrest, or full seat







1790









HIGH DESIGN MEETS SUPREME ERGONOMICS





FEATURES

- Warranted to 300 lbs.
- 18 mesh colors
- 4 synchro controls
- 3 arm options

















THE NEW WAY TO WORK



FEATURES

- Warranted to 300 lbs.
- 15 mesh colors
- 3 synchro controls
- 4 arm options







3166/3168







EQUAL PARTS DESIGN, COMFORT AND VALUE

White, gray or black — plastic colors with coordinating mesh

Height-adjustable lumbar standard

Nylon base standard -----

3150-Y3-PBK-A23B-BA11B-C6



FEATURES

3150

- Warranted to 300 lbs.
- 3 mesh colors
- 2 synchro controls
- 4 arm options





3156/3158







LET STRATA FLOAT INTO YOUR OFFICE

Height- and depthadjustable lumbar standard

> Upholstered or mesh seat

Black or silver aluminum back support Seat slider optional Heavy Duty Multi-Shift 24/7 optional

> Black or silver aluminum base standard

(350 lb. rating)

1560-Y2-A8S-BF-M01-BA2B-C4



FEATURES

- Warranted to 300 lbs.
- 8 arm options
- 4-position tilt lock
- Side knob tension control







LET STRATA FLOAT INTO YOUR OFFICE



FEATURES

- Warranted to 300 lbs.
- 8 arm options
- Multiple synchro control options







1555









THE FACTS SUPPORT THEORY AS THE SMART CHOICE



2160-Y1-A36-M11-BA11B-C6



FEATURES

- Warranted to 300 lbs.
- 6 arm options
- 3 synchro controls
- Heavy duty multi-shift 24/7 optional (350 lb. rating)









2180









UNPARALLELED PERFORMANCE WITH IMPACT





FEATURES

- Warranted to 300 lbs.
- 5 mesh colors
- 2 synchro controls
- 4 arm options

3580











3560 CY30B/CY36B





GOES BEYOND THE EXPECTED

Breathable mesh back -----

Ratchet back height adjustment for lumbar support

Seat slider standard

Nylon base standard

1460-Y1-A37-M48-BA11B-C6

FEATURES

- Warranted to 300 lbs.
- 8 arm options
- 3 controls
- 18 mesh colors



1460

1480











CONTEMPORARY EUROPEAN STYLING WITH SUBTLE DETAILING



FEATURES

- Warranted to 300 lbs.
- 6 arm options
- 3 synchro controls



SEAMLESS INTEGRATION INTO YOUR OFFICE'S ARCHITECTURE



FEATURES

- Warranted to 300 lbs.
- 6 arm options
- 4 controls











STRAIGHTFORWARD ERGONOMICS AND FUNCTIONALITY



FEATURES

- Warranted to 300 lbs.
- 8 arm options
- 3 controls





CONTEMPORARY STYLE, ELEGANCE AND COMFORT



FEATURES

3220

- Warranted to 300 lbs.
- 2 arm options
- 10° forward tilt











CONTEMPORARY STYLE, ELEGANCE AND COMFORT

Back curve provides

lumbar support

Mid-back or high-back

Seat slider standard

Dynamic synchro with 11 locking positions and forward seat angle adjustment

> Polished aluminum base standard

3250-X2-A38-MB-M11-BA109-C7



FEATURES

- Warranted to 300 lbs.
- 2 arm options
- 24 mesh colors

3250









ORGANIC DESIGN MEETS ERGONOMIC EXCELLENCE

Upholstered mid-back or high-back features mesh beneath fabric

> Height adjustable lumbar optional

Black, gray or white plastic colors

Nylon base standard with casters or stationary base glides

3300-K3-A34-PGG-UP-M11-BA11D-CG



FEATURES

- Warranted to 300 lbs.
- 2 arm options
- 2 control options
- 6 mesh colors

3300





3306/3308



3310





ORGANIC DESIGN MEETS ERGONOMIC EXCELLENCE

and the second se

Mid-back or high-back Height adjustable Iumbar optional

One-piece mesh seat

and back in 6 colors

Black, gray or white Nylon balastistandard with casters or stationary base glides

3300-S3-A34-PGG-BA11D-C6



FEATURES

- Warranted to 300 lbs.
- 2 arm options
- 2 control options















DAZZLE YOUR SPACE

Detailed stitching

One-piece upholstered back and seat

> Wraparound arms in _ black and chrome

> > Aluminum base in black or polished

2450-S3-A24-BA10P-C7

FEATURES

- Warranted to 300 lbs.
- 2 frame color options
- 3 controls













COMFORT MADE ELEGANT



FEATURES

- Warranted to 300 lbs.
- 5-star base in black or gray
- 4-star base in black, white or polished
- Wire base in Black, Dover Gray or Silver





9360

9360







ELEGANT, INTUITIVE AND VERSATILE

Mesh, knit or upholstered back options

Sculpted aluminum loop arms with urethane pads

Simple adjustment levers

Integrated weight balanced control

> Aluminum base standard

3760-Z1-A47-BF-KB-K01-BA12P-C6

FEATURES

- Warranted to 300 lbs.
- 20 mesh colors
- 2 knit colors
- Black or polished aluminum frame
- Aluminum base in black or polished











ARTISTIC. SIMPLE. BEAUTIFUL.



FEATURES

- Warranted to 300 lbs.
- 2 mesh colors
- Supports multiple sit positions
- Automatic tension adjustment







b/2808

Inia



THE FUTURE AT A GLANCE



FEATURES

- Warranted to 300 lbs.
- 20 mesh colors
- Flexible back design allows full range of movement of shoulders







FEATURES

- Warranted to 300 lbs.
- 8 plastic colors
- Black or silver frame
- Four-leg models stack 4 high on floor and 10 high on dolly



1325





1326/1328









NAME YOUR GAME, BELLA IS READY TO PLAY

Breathable mesh back Armless, fixed arm or tablet arm Plastic or upholstered seat Black or silver frame Stacking, nesting, task, and task stools 1360-GT-A00-SF-AP

FEATURES

- Warranted to 300 lbs.
- 8 plastic seat colors
- 3 mesh colors
- Four-leg models stack 4 high on floor and 10 high on dolly



1370





1375

1376/1378







SIMPLY SMART DESIGN. ANYWHERE.



FEATURES

- Warranted to 350 lbs.
- 12 plastic colors
- Black or silver frame with coordinating arms
- Four-leg models stack 4 high on the floor and 10 high on dolly
- Bariatric warranted to 750 lbs.

1910





1910-ST30

1912







WORKS WELL WITH OTHERS



FEATURES

- Warranted to 300 lbs.
- 26 mesh colors
- 2 frame colors with coordinating glides
- Optional glides in felt, nylon, and steel





1510









A COOL SIT WITH A MODERN LOOK



FEATURES

- Warranted to 300 lbs.
- 12 plastic colors
- Arm pads and glides coordinate with frame color
- Sled stacks 7 high on the floor and 20 high on the dolly
- 4-leg stacks 4 high on the floor and 8 high on the dolly

1131



1134

1135



1130 ST24/ST30





NOTHING STACKS UP TO KELLEY



FEATURES

- Warranted to 300 lbs.
- 12 plastic colors
- Arm pads coordinate with shell color
- All plastic chairs stack 9 high on the floor and 20 high on dolly



kelley

GSA SIN# 33721 85



MODERN STACKING



FEATURES



- Warranted to 300 lbs.
- Arm pads coordinate with shell color
- Ultra lightweight stacking chair
- Guest models stack 9 high on the floor and 14 high on the optional dolly

1080





1080 ST24/ST30





1081 ST24/ST30





TRANSITIONAL STYLE WITH LIMITLESS POSSIBILITIES

Mesh, upholstered or black plastic back Armless or fixed arms



1415-GT-A15G-SF-MB-M11-C12S

FEATURES

- Warranted to 300 lbs.
- 3 mesh colors
- Black or silver frame with coordinating arms
- Four-leg models stack 4 high on the floor and 4 high on dolly

1410















HIGH DESIGN MEETS SUPREME ERGONOMICS





FEATURES

- Warranted to 300 lbs.
- 20 mesh colors
- 2 frame colors with coordinating glides
- Optional glides in felt, nylon, and steel













THE ULTIMATE UTILITY CHAIR



FEATURES

- Warranted to 350 lbs. (Bariatric to 600 lbs.)
- 12 plastic colors





THE ULTIMATE UTILITY CHAIR



FEATURES

- Warranted to 300 lbs.
- 12 plastic seat colors
- 24 mesh colors
- Four-leg models stack 4 high on the floor and 10 high on dolly



1280



1260 ST27/ST30







CONTEMPORARY STACKING WITH MOVEMENT



FEATURES

- Warranted to 300 lbs.
- 12 plastic colors
- Arm pads and glides coordinate with frame color
- Sled stack 8 high on the floor and 20 high on the dolly
- Four-leg stacks 4 high on the floor and 8 high on the dolly





1095

1090 ST24/ST30







RAPID SETUP FOR A CREW OR A CROWD



1115-GT-A00-SF-PGG-M32-US-C12S

FEATURES

- Warranted to 300 lbs.
- White or silver frame
- 2 mesh colors
- Arm or armless



1125







1115







SIT IN STYLE, WORK IN COMFORT, GET THE VALUE



@750

FEATURES

- Ships in 24 hours
- All models warranted to 300 lbs.
- Five-year warranty on all structural and mechanical components. Mesh, fabric and foam are warranted for three years. *HÅG SoFi has 9to5 Seating's limited lifetime warranty.









GSA SIN# 33721 101





@306





| 01 | | | | | | | |
|----|---|---|---|---|--|--|--|
| | | | | | | | |
| | | | | | | | |
| | | | | | | | |
| | 1 | 1 | | | | | |
| | | | | | | | |
| | | | | | | | |
| | | | | | | | |
| | | | | | | | |
| | | | | | | | |
| | | | - | - | | | |

AG Black

M01-Strata

M01 Black








| 9to5° | Vivid | -ಕ್ರಾಧ |
|---------|---------|------------------------|
| seating | FABRICS | EXPRESSSHIP FABRICS |

Vivid











Federal Blue



Cloud





| Mesh FABRICS | |
|-----------------|--|
| | |



Latte

Lemon

Tangerine

Federal Blue

Lagoon

Dove



Apple

Crimson

Azure

Cloud

Onyx














Black



M1 Mesh



M11 Black



M12 Gray



M13 Silver

M2 Mesh



M3 Mesh

Use actual material samples for color matching and ordering. Colors of printed samples may vary from actual samples.



Plastics



P01 Black Swan



P05 Whisper

P11 Federal P12 Crimson



P15 Cloud





P18 Tangerine





P13 Lemon



P19 Latte



Wood



Maple



Walnut













Omnia Mesh

| 調報時 |
|-----|
| |
| |

Pebble





Midnight











KB2 Charcoal Gray KB3 Misty Gray

M6 Mesh-Tori





EXPRESSSHIP FABRICS

9to5 Seating's ExpressShip Program

Need it fast? We have you covered with a wide variety of options!

Our ExpressShip program offers expedited shipment on our seating products and our 9to5 Seating fabric collections, including the Nautilus, Breeze, Signature, Vivid and M1, M2, M3, M4 & M6 Mesh. The Momentum Swift 2.0 fabric card also offers expedited shipment.

Note, if ExpressShip fabric options are combined with other fabrics, then the lead time of the fabric with the longest lead time will be used.

Memo samples are available. Please contact the factory for larger swatches.

9t05° seating

thinking and acting green

9to5 Seating is committed to sustainable and environmentally responsible business practices. This global perspective is endorsed and executed throughout every aspect of our corporate culture, and within our warehousing, manufacturing and office facilities.

We are proud to demonstrate our commitment by offering GREENGUARD GOLD Certified products, participating in the U.S. Environmental Protection Agency's Waste Wise Program, achieving LEED® NC Gold Certification for our corporate headquarters facility, achieving LEVEL®, BIFMA's sustainability certification program for furniture, and partnering with One Tree Planted a non-profit organization committed to global reforestation.

9to5 Seating products

- Contribute to healthier interior environments
- All 9to5 Seating products are LEVEL 2 certified. HÅG Capisco, HÅG Capisco Puls, HÅG SoFi and Ellie are LEVEL 3 certified
- Add points for LEED Certification
- Are manufactured using plastic, nylon, steel, aluminum and polypropylene components that are recycled from 40% to 100%
- Use suppliers that share an earth-friendly philosophy
- Are GREENGUARD GOLD certified



Environmental Data Sheets for all 9to5 Seating products can be found at 9to5seating.com.











AHEAD OF THE CURVE

At 9to5 Seatin accelerating.

Our culture is one of innovation. It's in our atmosphere. Some say it's our forward-thinking California team, our constant exploration of what's next in design and technology, or the fact that we're a part of Flokk, the European leader in seating brands. We say it's all of those things and more.

Bottom line: We do it so you can rely on 9to5 Seating to consistently deliver industry-leading innovations engineered to align with the needs of an ever-changing market.

At 9to5 Seating, we know that the pace of change is always